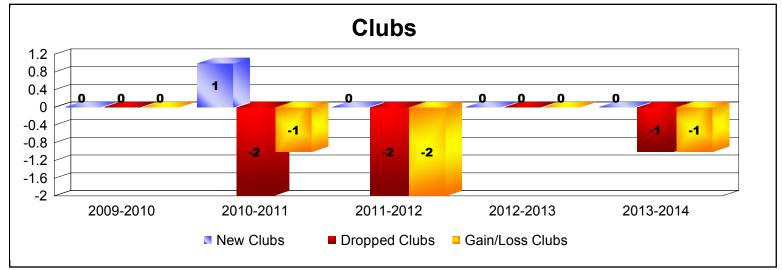
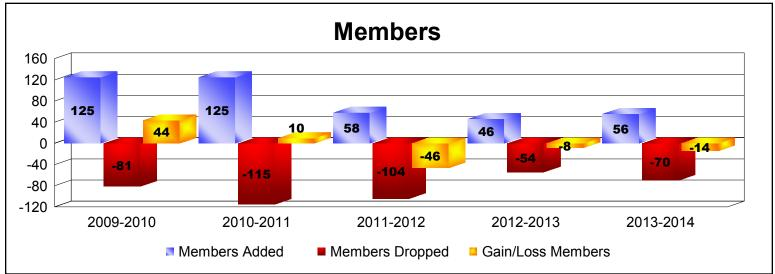
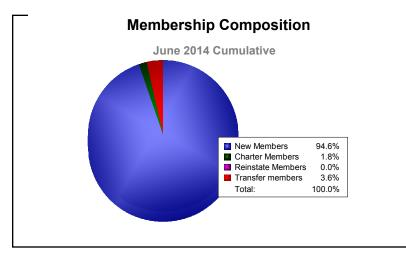
District 109 B

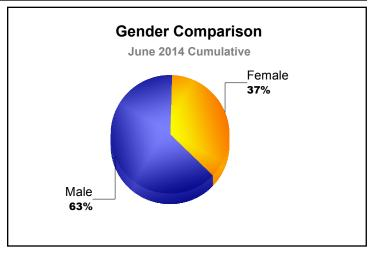
As of June 2014 Cumulative

Year	New Clubs	Dropped Clubs	Gain/ Loss Clubs	New Members	Charter Members	Reinstate Members	Transfer Members	Total Member Added	Total Members Dropped	Gain/ Loss Members
2009-2010	0	0	0	120	0	3	2	125	-81	44
2010-2011	1	-2	-1	65	36	22	2	125	-115	10
2011-2012	0	-2	-2	54	0	3	1	58	-104	-46
2012-2013	0	0	0	42	0	2	2	46	-54	-8
2013-2014	0	-1	-1	53	1	0	2	56	-70	-14
Average	0	-1	-1	67	7	6	2	82	-85	-3









MBR0065 Page 1 of 1 9/2/2014 12:32:52PM